Lifestyle choices of smokers: Data from the Greek National Health Survey

Melpo Kapetanstrataki¹, Vaso Evangelopoulou¹, Panagiotis Behrakis^{1,2,3}, Anna Tzortzi^{1,2}

ABSTRACT

INTRODUCTION Smoking is a documented health risk factor while successful cessation is challenging. The aim of the current study was to identify lifestyle characteristics of smokers that could aid the cessation process.

METHODS Data derive from the most recent Health Survey conducted by the Hellenic Statistical Authority in 2019. In the survey were included 8125 participants aged ≥15 years . Chi-squared tests and ordered logistic regression models were used to assess differences between groups. Analysis was performed in Stata 14.

RESULTS Smoking prevalence was 29%, with 25% daily and 4% occasional smokers. Lifestyle choices differed between smokers and non-smokers; alcohol use was observed more in smokers, and especially in younger ages. Weekly consumption of fruit/vegetables/freshly squeezed juices was observed more in non-smokers compared to smokers, while soda drinks consumption was observed more in smokers than non-smokers and especially males. Physical exercise was observed in a low proportion in both smokers and non-smokers, while health monitoring was not associated with smoking after adjusting for descriptive characteristics of participants.

CONCLUSIONS Smokers in modern Greece exhibit unhealthy dietary habits, consume a high amount of alcohol and engage rarely in physical activity. Even though they visit physicians and healthcare settings regularly, they are exposed to the additive health risk of smoking and unhealthy lifestyle. Therefore, specific lifestyle choices of each smoker should be incorporated in the particular cessation plan.

INTRODUCTION

Tobacco use is a documented health risk factor responsible for 8 million deaths worldwide every year¹. While smoking prevalence has been showing a declining trend worldwide² and in Greece³, there is still a large population of current tobacco users, estimated to be 1.3 billion globally¹. Smoking cessation is a demanding and challenging task, often unsuccessful; as per the World Health Organization's 2018 data in the USA, from 21.5 million smokers who attempted to quit, only 2.9 million (7.5%) were successful⁴, indicating that there is room to improve cessation programs through a more inclusive yet individualized approach.

The use of tobacco products has been associated with lifestyle choices such as unhealthy dietary habits^{5,6} and lack of exercise^{7,8}, while smoking cessation has been associated with healthier lifestyle choices⁵. A study by LaCroix et al.⁹ in the early 1990s showed that maintaining a healthy lifestyle can improve life expectancy and reduce the risk of mobility loss later in life. A more recent study by Alkerwi et al.¹⁰ highlighted the association between the intensity of tobacco use and unhealthy nutrition. Similar findings were observed in the study by Lohse et al.¹¹ in which they observed that heavy smoking was associated with a general unhealthy lifestyle in

AFFILIATION

 George D. Behrakis Research Lab, Hellenic Cancer Society, Athens, Greece
 Institute of Public Health, The American College of Greece, Athens, Greece
 Athens Medical Group, Athens, Greece

CORRESPONDENCE TO

Melpo Kapetanstrataki. George D. Behrakis Research Lab, Hellenic Cancer Society, 17b Ipitou street, Athens 105 57, Greece. E-mail: m.kapetanstrataki@researchlab.gr ORCID ID: https://orcid.org/0000-0003-4964-3691

KEYWORDS

smoking, smoker's lifestyle, alcohol, exercise, diet, fruits and vegetables

Received: 21 October 2021 Revised: 25 February 2022 Accepted: 4 March 2022

Switzerland. Furthermore, studies have shown that physical exercise can assist smoking cessation attempts^{12,13}.

The majority of studies looking into lifestyle choices of smokers have been conducted in the early 1990s^{9,14,15}, while most recent studies have focused on the combination of tobacco use, nutrition and/or exercise in the context of a specific health condition or disease such as asthma¹⁶ or cancer¹⁷ and in many cases in a specific subgroup of the population, for example in students¹⁸. A few existing recent studies that have focused on smokers' lifestyle choices have been conducted in the USA⁶, Luxembourg¹⁰ and Switzerland¹¹. In Greece, in the Attica study conducted between 2001–2002, researchers found a synergistic effect of smoking and coffee consumption in increased homocysteine levels, with it being more intense when higher amounts of cigarettes and coffee were consumed¹⁹. Furthermore, in a study by Anyfanti et al.²⁰ researchers observed that smoking prior to exercise increased myocardial stress and dysregulated baroreceptor sensitivity, while more recent studies have mainly focused on the estimation of smoking prevalence^{3,21-24} as well as smoking cessation^{25,26} at a national or local level.

To the authors knowledge, there is a lack of studies

Published by European Publishing. © 2022 Kapetanstrataki M. et al. This is an Open Access article distributed under the terms of the Creative Commons Attribution NonCommercial 4.0 International License. (http://creativecommons.org/licenses/by-nc/4.0)

looking into the lifestyle choices of the tobacco user in Greece. Therefore, the aim of the current study was to firstly identify lifestyle choices that are more often presented by smokers, by examining healthy diet, excessive alcohol intake, physical exercise and health monitoring by physicians; and secondly, to describe the tobacco user's profile in modern Greece.

METHODS

Dataset

Data were obtained by the most recent Health Survey conducted by the Hellenic Statistical Authority (ELSTAT) in 2019. ELSTAT conducts a health survey every five years, in which detailed information is gathered regarding health issues, risk factors, use of health services and social support and assistance. The 2019 Health Survey consisted of 8125 participants aged ≥15 years. The dataset comes with a weighting factor, produced by ELSTAT, to become representative of the Greek population.

Statistical analysis

Analysis was performed for survey data, using the weights as the frequency variable. Analysis was focused on differences between smokers and non-smokers regarding a number of lifestyle choices, including healthy diet (consumption of fruit, vegetable, freshly squeezed juice, soda drinks and alcohol), exercise and health monitoring by a health professional (measurements of blood pressure, cholesterol and glucose levels by a health professional, and appointments with physicians). Variables regarding lifestyle choices were measured on a weekly/monthly basis, exercise was measured on a weekly basis whereas variables regarding health monitoring were measured on a yearly basis. Chi-squared tests were used to assess differences between smokers and non-smokers.

Ordered logistic regression models were performed for each lifestyle choice, to evaluate whether they were associated with smoking after adjusting for other risk factors (sex, age, area of residence, educational level and working status). Statistical significance of each risk factor with the dependent variable of every model was tested with chi-squared tests prior to the inclusion in the models. Furthermore, the interaction of smoking with age and sex was tested for inclusion in all models. Backward elimination procedure was used to conclude to the final models. The variables showing consumption of fruit, vegetable and freshly squeezed juice were merged into one which was used as the dependent variable in one of the models. The newly created variable took values from 1 to 5, with 1 indicating 1+ times/day (if they consume at least one of these products at least once a day), 2 indicating 4-6 times/ week (if the maximum consumption of one or more of these products is 4-6 times/week), 3 indicating 1-3 times/week, 4 indicating <1 time/week and 5 indicating never (if they never consume any of these products). Similarly, the variables showing health monitoring, i.e. blood pressure, cholesterol and blood glucose measurements by a health professional were merged into one variable which was used as the dependent variable in one of the models. The newly created variable for health monitoring took values from 1 to 5 with 1 indicating measurement of at least one of these markers was performed by a health professional in the past 12 months, 2 indicating most recent measurement of at least one of them 1–3 years ago, 3 indicating most recent measurement 3-5 years ago, 4 indicating most recent measurement ≥ 5 years ago, and 5 indicating that these markers were never measured by a health professional.

Statistical significance was set at p<0.05. All p-values presented are two-tailed. Analysis was performed in STATA 14 (StataCorp. 2015. Stata Statistical Software: Release 14. College Station, Texas TX 77845, USA: StataCorp LP).

RESULTS

Descriptive characteristics of the sample are presented in Table 1. Smoking prevalence in Greece was 28.7%, of which 24.9% were daily and 3.8% occasional smokers.

Table 1. Descriptive characteristics of the sample

Variable	Total (n=8125) %
Sex	
Male	47.8
Female	52.2
Age (years)	
15–24	11.5
25–34	12.3
35–44	17.0
45–54	17.6
55–64	15.4
65–74	13.0
≥75	13.1
Body mass index (kg/m ²)	
Underweight (<18.5)	1.3
Normal weight (18.5–25)	40.6
Overweight (25–30)	38.4
Obese (>30)	19.7
Area of residence	
Urban	66.1
Semi-urban	12.5
Rural	21.4
Educational level	
Up to secondary	73.9
Higher	26.1
Higher	26.1 Continue

Pneumon 2022;35(2):11 https://doi.org/10.18332/pne/147114

PNEUMON

Table 1. Continued

Variable	Total (n=8125) %
Working status	
Employed	41.1
Unemployed*	32.5
Retired	26.4
Smoking status	
Daily smoker	24.9
Occasional smoker	3.8
Non-smoker	71.4

*Unemployed includes housewives, students, and non-paid males serving their army duties.

Lifestyle profile differed between smokers and nonsmokers, with smokers in general leading an unhealthier lifestyle; alcohol intake was observed more in smokers than non-smokers (p<0.001) (Figure 1), fruit (p<0.001), vegetable (p<0.001) and freshly squeezed juice (p<0.001) consumption were observed less in smokers compared to non-smokers while soda drinks intake was observed more in smokers than non-smokers (p<0.001) (Figure 2). Lack of exercise was observed equally in smokers and non-smokers (p=0.269) (Figure 3).

Highly statistically significant differences were observed between smokers and non-smokers regarding blood pressure (p<0.001), cholesterol (p<0.001) and blood glucose measurements (p<0.001), with less smokers having been measured recently by a health professional compared to non-

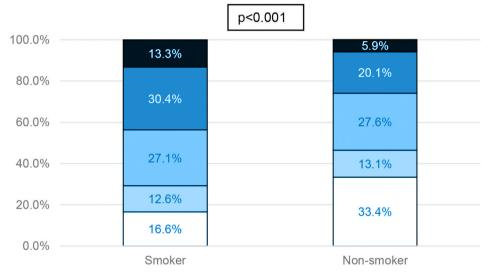


Figure 1. Alcohol intake by smokers and non-smokers

[□]Never □<1 time/month □1-3 times/ month □1-4 times /week ■5-7 times /week

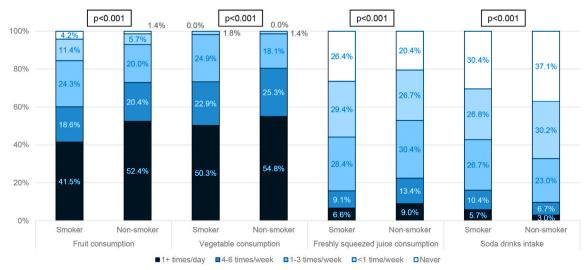


Figure 2. Fruit and vegetable consumption and soda drinks intake by smokers and non-smokers

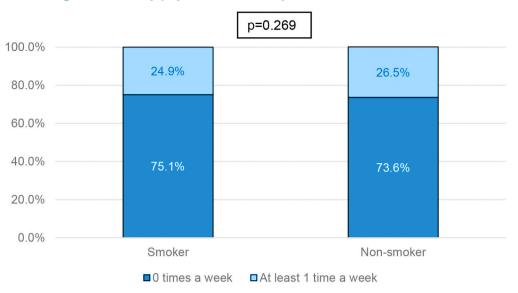


Figure 3. Weekly physical exercise by smokers and non-smokers

smokers. Furthermore, appointments with physicians were observed at a higher frequency in non-smokers than smokers (p<0.001) (Table 2).

Alcohol intake was highly associated with smoking, even after adjusting for sex, age, area of residence and educational

Table 2. Health monitoring by smokers and non-smokers

%	Non- smoker %	р
		<0.001
53.6	63.4	
27.2	20.9	
6.3	4.8	
5.1	3.0	
7.7	7.9	
		<0.001
60.2	65.3	
27.4	24.5	
6.0	3.6	
2.8	1.8	
3.6	4.9	
		<0.001
58.9	65.1	
28.0	23.8	
6.1	3.9	
	53.6 27.2 6.3 5.1 7.7 60.2 27.4 6.0 2.8 3.6 3.6 58.9 28.0	% 53.6 63.4 27.2 20.9 6.3 4.8 5.1 3.0 7.7 7.9 60.2 65.3 27.4 24.5 6.0 3.6 2.8 1.8 3.6 4.9 58.9 65.1 28.0 23.8

Table 2. Continued

Variable	Smoker %	Non- smoker %	р
≥5	2.9	2.0	
Never	4.3	5.4	
Dentist appointment (years ago)			0.123
In the past 12 months	51.4	49.4	
>1	48.2	48.2	
Never	1.7	2.5	
Appointment with any other physician (years ago)			<0.001
In the past 12 months	66.5	73.4	
>1	32.0	25.2	
Never	1.5	1.4	

*Measurements were performed by health professionals.

level. Furthermore, an interaction was observed between smoking and age, showing that the effect of smoking on alcohol differs between age groups, with the effect being more intense in younger ages (Table 3).

Ordered logistic regression showed that smokers were less likely to consume fruits/vegetables/ freshly squeezed juice several times per week compared to non-smokers, after adjusting for sex, age, area of residence and educational level (Table 3).

Regarding soda drinks intake, after adjusting for age, sex, area of residence and educational level, an interaction effect

Model	Variable	Categories	OR	95% Cl	р
Alcohol intake	Sex (Ref. Female)	Male	3.30	2.99–3.65	<0.001
	Age (years) (Ref. 15–24)	25–34	1.24	0.96-1.60	0.11
		35–44	1.30	1.03-1.63	0.03
		45–54	1.33	1.05-1.69	0.02
		55-64	1.22	0.97-1.53	0.09
		65–74	0.79	0.63–0.99	0.04
		≥75	0.44	0.35–0.55	<0.001
	Area of residence (Ref. Urban)	Semi-urban	0.85	0.74-0.99	0.03
		Rural	0.88	0.77-0.99	0.04
	Educational level (Ref. Up to secondary)	Higher	1.42	1.26-1.59	<0.001
	Smoking status (Ref. Non–smoker)	Smoker	3.28	2.36-4.55	<0.001
	Smoker age ^a (years)	25–34	0.62	0.40-0.97	0.04
		35–44	0.51	0.34–0.76	0.001
		45–54	0.43	0.29–0.65	<0.001
		55–64	0.42	0.28–0.65	<0.001
		65–74	0.53	0.34–0.84	0.01
		≥75	1.01	0.56–1.82	0.97
Fruit/vegetable/	Sex (Ref. Female)	Male	1.38	1.23–1.56	<0.001
freshly squeezed uice consumption	Age (years) (Ref. 15–24)	25–34	1.31	0.98-1.77	0.07
		35–44	1.03	0.81-1.32	0.79
		45–54	1.25	0.99–1.59	0.07
		55–64	0.80	0.63-1.02	0.07
		65–74	0.73	0.58–0.92	0.01
		≥75	1.06	0.85-1.33	0.58
	Area of residence (Ref. Urban)	Semi–urban	1.21	1.01-1.44	0.03
		Rural	1.07	0.94-1.22	0.32
	Educational level (Ref. Up to secondary)	Higher	0.41	0.35-0.48	<0.001
	Smoking status (Ref. Non-smoker)	Smoker	1.34	1.18–1.53	<0.001
Soda drinks intake	Sex (Ref. Female)	Male	1.26	1.12-1.42	<0.001
	Age (years) (Ref. 15–24)	25–34	0.97	0.76-1.23	0.79
		35–44	0.80	0.66–0.98	0.03
		45–54	0.52	0.42-0.63	<0.001
		55–64	0.36	0.29-0.44	<0.001
		65–74	0.24	0.20-0.29	<0.001
		≥75	0.19	0.15-0.23	<0.001
	Area of residence (Ref. Urban)	Semi-urban	1.15	1.00-1.33	0.05
		Rural	1.32	1.17-1.48	<0.001
	Educational level (Ref. Up to secondary)	Higher	0.59	0.52-0.67	<0.001
	Smoking status (Ref. Non-smoker)	Smoker	1.00	0.85-1.18	0.99
	Smoker sex ^a	Male	1.54	1.23–1.92	<0.001
Health monitoring	Sex (Ref. Female)	Male	1.36	1.19–1.55	<0.001
	Age (years) (Ref. 15–24)	25–34	0.60	0.46-0.79	<0.001

Table 3. Ordinal logistic regression models for each lifestyle choice

Research paper

Table 3. Continued

Model	Variable	Categories	OR	95% Cl	р
		35–44	0.38	0.30–0.48	<0.001
		45–54	0.25	0.20-0.32	<0.001
		55–64	0.12	0.09–0.16	<0.001
		65–74	0.06	0.04–0.08	<0.001
		≥75	0.04	0.03–0.06	<0.001
	Area of residence (Ref. Urban)	Semi–urban	0.95	0.77-1.17	0.624
		Rural	1.16	0.99–1.36	0.07
	Educational level (Ref. Up to secondary)	Higher	0.60	0.52-0.71	<0.001
Appointment	Sex (Ref. Female)	Male	2.00	1.76-2.28	<0.001
with physicians (excluding dentist)	Age (years) (Ref. 15–24)	25–34	0.76	0.58–0.99	0.045
		35–44	0.55	0.44–0.70	<0.001
		45–54	0.37	0.29-0.47	<0.001
		55–64	0.21	0.16-0.27	<0.001
		65–74	0.12	0.09-0.15	<0.001
		≥75	0.09	0.07-0.12	<0.001
	Area of residence (Ref. Urban)	Semi-urban	1.16	0.95-1.41	0.14
		Rural	1.48	1.27-1.72	<0.001
	Educational level (Ref. Up to secondary)	Higher	0.63	0.54–0.75	<0.001

a: interaction term.

was observed between smoking and sex, indicating that the effect of smoking on soda drinks consumption differs between sexes, with the effect being larger in males (Table 3).

Ordered logistic regression showed that after adjusting for sex, age, area of residence and educational level, smoking was not associated with health monitoring and was not included in the final model (Table 3).

After adjusting for age, sex, area of residence and educational level, smoking was not associated with physicians' appointments and was not included in the final model (Table 3).

DISCUSSION

The current study is the first Greek study profiling the modern smoker in terms of diet, exercise and health monitoring. According to the current study, smokers in Greece tend to follow an unhealthy lifestyle, including poor dietary habits, frequent alcohol consumption and lack of exercise, similarly to smokers in the USA⁶ and in Luxembourg¹⁰.

In the present study, consumption of fruits/vegetables/ freshly squeezed juices was inversely associated with smoking, a finding in line with a previous study by Haibach et. al.²⁷ in which they observed that consumption of fruits and vegetables was associated with fewer daily cigarettes. McClure et al.²⁷ in their study of the psychological factors behind smokers' lower intake of fruit and vegetables, observed that smokers had a lower motivation for consuming the daily recommended five-a-day servings of fruit and vegetables; furthermore, fewer smokers than non-smokers believed that consuming the recommended number of daily servings would reduce their risk of developing diabetes or obesity. Morabia et al.²⁸ observed that in contrast to the unhealthy diet of current smokers, the diet of ex-smokers was similar to that of never smokers, a finding indicating that smoking cessation improves diet habits as well. Other studies have investigated the effect of fruit and vegetable intake on oxidative stress in smokers; in particular McAnulty et al.²⁹ found that in contrast to an one-time consumption, the daily intake of fruit and vegetable by chronic smokers significantly reduces oxidative stress in terms of reduced lipid hydroperoxides.

In the present study, alcohol intake and smoking were inversely associated, with smokers consuming higher amounts of alcohol compared to non-smokers, a finding in line with Lohse et al.¹¹ who observed that alcohol intake was higher in heavy smokers. Additionally, in the current study, smokers of younger age were found to be more likely to consume alcohol several times a week compared to older smokers. This finding could be explained by a previous study by Tzortzi et al.³⁰ regarding perceived health risks by the Greek public showing that younger individuals do not consider alcohol an important public health risk compared to older individuals. Britton et al.³¹ in their study of Latinx smokers observed that consumption of alcohol predicted poor smoking cessation, suggesting that concurrent alcohol intake needs to be taken into consideration when planning smoking cessation treatments.

Smokers were found to consume more soda drinks than non-smokers in the current study, a finding in line with previous studies that have shown a similar association between smoking status and soda drinks intake by teenagers and young adults³²⁻³⁴. Furthermore, male smokers in the present study, showed a higher consumption of soda drinks compared to females. While Park et al.³⁵ focused on the consumption of energy drinks among US adults, they observed a higher consumption by males and by smokers, and also that higher odds of energy drinks consumption were associated with higher consumption of other beverages (including soda, other sweetened drinks, alcohol, etc.).

Lack of exercise was observed in both smokers and non-smokers in the current study, highlighting the fact that Greeks do not exercise as much. Tzormpatzakis and Sleap³⁶ in their review paper observed that physical activity prevalence in Greece during the 1990s and 2000s was Europe's lowest while more recent data showed a trend for increase; however, this finding is not supported by the results of the current study. Tosun et al.¹³ have observed a beneficial effect of exercise on female smokers, in terms of delaying their first morning cigarette, despite exhibiting a higher nicotine dependence than males, indicating that exercise might represent a potential tool in smoking cessation. Additionally, Smits et al.¹² observed that smokers with high anxiety sensitivity could be assisted in their cessation attempts by vigorous exercise.

Finally, health monitoring, including blood pressure, glucose and cholesterol measurements by a health professional, and visits to physicians, were equally high in both smokers and non-smokers, and thus in the total Greek population. This finding is likely explained by the free of charge access to the National Healthcare System (NHS)³⁷ coupled with the prompt referral to specialized medical services according to their needs; this in contrast to the USA where the costly medical insurance leads to restricted access to healthcare that results in large inequalities in life expectancy between social classes³⁸.

Limitations

Results of the current study are subject to some limitations. A limited number of variables showing dietary intake was available by ELSTAT, in particular the available variables were limited to vegetables, fruits, freshly squeezed juices, alcohol and soda drinks intake, while consumption of junk food and trans-fat was not recorded. Therefore, unhealthy diet in the current study derives from the limited consumption of the abovementioned available variables. Finally, the variables regarding visits to physicians were limited to a personal health problem, therefore visits for check-ups may not have been reported.

CONCLUSIONS

According to the current study, the modern Greek smokers, even though they tend to frequently monitor their health and visit healthcare settings, follow an unhealthy diet, consume a higher amount of alcohol, and exercise rarely. These lifestyle choices coupled with tobacco use, have an additive negative effect on their overall health outcome. Including the lifestyle choices of each individual smoker in the cessation plan, will greatly increase the successful potential of the particular attempt.

CONFLICTS OF INTEREST

The authors have completed and submitted the ICMJE Form for Disclosure of Potential Conflicts of Interest and none was reported.

FUNDING

There was no source of funding for this research.

ETHICAL APPROVAL AND INFORMED CONSENT

Ethical approval and informed consent were not required for this study, as existing data from the Hellenic Statistical Authority (ELSTAT) were used. All surveys conducted by ELSTAT adhere to a strict legal framework available at https://www.statistics.gr/en/legal-framework.

DATA AVAILABILITY

The data supporting this research are available from the ELSTAT official website at https://www.statistics.gr/el/public-use-files

AUTHORS' CONTRIBUTIONS

All authors substantially contributed to the writing of the manuscript. MK was responsible for formal analysis of the data, writing the original manuscript and editing. VE contributed to the manuscript reviewing and editing. PB contributed to conceptualization and review of the manuscript. AT was responsible for conceptualization, supervision and editing of the manuscript. All authors read and agreed to the published version of the manuscript.

PROVENANCE AND PEER REVIEW

Not commissioned; externally peer reviewed.

REFERENCES

- 1. World Health Organization. Tobacco. World Health Organization; 2021. July 26, 2021. Accessed February 25, 2022. https://www.who.int/news-room/fact-sheets/detail/ tobacco
- Tobacco use declining globally but set to miss targets. WHO Regional Office for Europe. December 19, 2019. Accessed February 25, 2022. https://www.euro.who.int/en/healthtopics/disease-prevention/tobacco/news/news/2019/12/ tobacco-use-declining-globally-but-set-to-miss-targets

Research paper

- Tzortzi A, Kapetanstrataki M, Evangelopoulou V, Behrakis P. Smoking in Greece: Where we stand in 2020. Pneumon. 2020;33(2):59-67. Accessed February 25, 2022. http://www.pneumon.org/pdf-137305-65023?filename=Smoking%20in%20Greece%20Where.pdf
- Creamer MR, Wang TW, Babb S, et al. Tobacco Product Use and Cessation Indicators Among Adults — United States, 2018. MMWR Morb Mortal Wkly Rep. 2019;68(45):1013-1019. doi:10.15585/mmwr.mm6845a2
- Ma J, Betts NM, Hampl JS. Clustering of Lifestyle Behaviors: The Relationship between Cigarette Smoking, Alcohol Consumption, and Dietary Intake. Am J Health Promot. 2000;15(2):107-117. doi:10.4278/0890-1171-15.2.107
- MacLean RR, Cowan A, Vernarelli JA. More to gain: dietary energy density is related to smoking status in US adults. BMC Public Health. 2018;18(1):365. doi:10.1186/s12889-018-5248-5
- Wilson DB, Smith BN, Speizer IS, et al. Differences in food intake and exercise by smoking status in adolescents. Prev Med. 2005;40(6):872-879. doi:10.1016/j.ypmed.2004.10.005
- Conway TL, Cronan TA. Smoking, exercise, and physical fitness. Prev Med. 1992;21(6):723-734. doi:10.1016/0091-7435(92)90079-w
- LaCroix AZ, Guralnik JM, Berkman LF, Wallace RB, Satterfield S. Maintaining Mobility in Late Life. II. Smoking, Alcohol Consumption, Physical Activity, and Body Mass Index. Am J Epidemiol. 1993;137(8):858-869. doi:10.1093/oxfordjournals.aje.a116747
- 10. Alkerwi A, Baydarlioglu B, Sauvageot N, et al. Smoking status is inversely associated with overall diet quality: Findings from the ORISCAV-LUX study. Clin Nutr. 2017;36(5):1275-1282. doi:10.1016/j.clnu.2016.08.013
- 11. Lohse T, Rohrmann S, Bopp M, Faeh D. Heavy Smoking Is More Strongly Associated with General Unhealthy Lifestyle than Obesity and Underweight. PLoS One. 2016;11(2):e0148563. doi:10.1371/journal.pone.0148563
- Smits JAJ, Zvolensky MJ, Davis ML, et al. The Efficacy of Vigorous-Intensity Exercise as an Aid to Smoking Cessation in Adults With High Anxiety Sensitivity: A Randomized Controlled Trial. Psychosom Med. 2016;78(3):354-364. doi:10.1097/PSY.00000000000264
- Tosun NL, Allen SS, Eberly LE, et al. Association of exercise with smoking-related symptomatology, smoking behavior and impulsivity in men and women. Drug Alcohol Depend. 2018;192:29-37. doi:10.1016/j.drugalcdep.2018.07.022
- Whichelow MJ, Erzinclioglu SW, Cox BD. A comparison of the diets of non-smokers and smokers. Br J Addict. 1991;86(1):71-81. doi:10.1111/j.1360-0443.1991.tb02630.x
- 15. Cade JE, Margetts BM. Relationship between diet and smoking-Is the diet of smokers different? J Epidemiol Community Health. 1991;45(4):270-272. doi:10.1136/jech.45.4.270
- 16. Li Z, Kesse-Guyot E, Dumas O, et al. Longitudinal study of diet quality and change in asthma symptoms in adults, according to smoking status. Br J Nutr. 2017;117(4):562-571. doi:10.1017/S0007114517000368

- 17. Amitay EL, Carr PR, Jansen L, et al. Smoking, alcohol consumption and colorectal cancer risk by molecular pathological subtypes and pathways. Br J Cancer. 2020;122(11):1604-1610. doi:10.1038/s41416-020-0803-0
- 18. Fujita Y, Maki K. Associations of smoking behavior with lifestyle and mental health among Japanese dental students. BMC Med Educ. 2018;18(1):264. doi:10.1186/s12909-018-1365-1
- 19. Panagiotakos DB, Pitsavos C, Zampelas A, et al. The association between coffee consumption and plasma total homocysteine levels: the "ATTICA" study. Heart Vessels. 2004;19(6):280-286. doi:10.1007/s00380-004-0779-3
- 20. Anyfanti P, Triantafyllidou E, Papadopoulos S, et al. Smoking before isometric exercise amplifies myocardial stress and dysregulates baroreceptor sensitivity and cerebral oxygenation. J Am Soc Hypertens. 2017;11(6):376-384. doi:10.1016/j.jash.2017.04.004
- 21. Demi M, Teloniatis S, Vyzikidou VK, et al. Smoking Prevalence in Greece. Tob Prev Cessat. 2018;4(suppl):A7. doi:10.18332/tpc/90109
- 22. Rachiotis G, Barbouni A, Katsioulis A, et al. Prevalence and determinants of current and secondhand smoking in Greece: results from the Global Adult Tobacco Survey (GATS) study. BMJ Open. 2017;7(1):e013150. doi:10.1136/bmjopen-2016-013150
- 23. Stafylis C, Rachiotis G, Katsioulis A, Mouchtouri VA, Hadjichristodoulou C. Prevalence and determinants of smoking and secondhand smoke exposure in a rural population of central Greece: a cross-sectional study. Rural Remote Health. 2018;18(2):4218. doi:10.22605/RRH4218
- 24. Samara AA, Rachiotis G, Pettemeridou S, et al. Prevalence of tobacco use, exposure to secondhand smoke and knowledge on smoking cessation among students of health professions in Central Greece: a cross-sectional study. BMJ Open. 2020;10(10):e036512. doi:10.1136/bmjopen-2019-036512
- 25. Skerletopoulos L, Makris A, Khaliq M. "Trikala Quits Smoking": A Citizen Co-Creation Program Design to Enforce the Ban on Smoking in Enclosed Public Spaces in Greece. Soc Mar Q. 2020;26(3):189-203. doi:10.1177/1524500420942437
- Girvalaki C, Papadakis S, Vardavas C, et al. Smoking cessation delivery by general practitioners in Crete, Greece. Eur J Public Health. 2018;28(3):542-547. doi:10.1093/eurpub/ckx201
- 27. Haibach JP, Homish GG, Giovino GA. A Longitudinal Evaluation of Fruit and Vegetable Consumption and Cigarette Smoking. Nicotine Tob Res. 2013;15(2):355-363. doi:10.1093/ntr/nts130
- 28. Morabia A, Curtin F, Bernstein MS. Effects of smoking and smoking cessation on dietary habits of a Swiss urban population. Eur J Clin Nutr. 1999;53(3):239-243. doi:10.1038/sj.ejcn.1600710
- 29. McAnulty SR, McAnulty LS, Morrow JD, et al. Effect of daily fruit ingestion on angiotensin converting enzyme activity, blood pressure, and oxidative stress in chronic smokers. Free Radic Res. 2005;39(11):1241-1248. doi:10.1080/10715760500306836
- 30. Tzortzi A, Kapetanstrataki M, Rachiotis G, Evangelopoulou V,

Leventou E, Behrakis P. Perceived Importance of Public Health Risks in Greece: A Nationwide Survey of the Adult Population. Int J Environ Res Public Health. 2021;18(16):8256. doi:10.3390/ijerph18168256.

- Britton M, Derrick JL, Shepherd JM, et al. Associations between alcohol consumption and smoking variables among Latinx daily smokers. Addict Behav. 2021;113:106672. doi:10.1016/j.addbeh.2020.106672
- 32. Shih YH, Chang HY, Wu HC, Stanaway FF, Pan WH. High sugar-sweetened beverage intake frequency is associated with smoking, irregular meal intake and higher serum uric acid in Taiwanese adolescents. J Nutr Sci. 2020;9:e7. doi:10.1017/jns.2020.2
- 33. Kearns CE, Lisha NE, Ling PM. Soda intake and tobacco use among young adult bar patrons: A cross-sectional study in seven cities. Prev Med Rep. 2018;10:195-199. doi:10.1016/j.pmedr.2018.03.010.
- 34. Larson N, DeWolfe J, Story M, Neumark-Sztainer D. Adolescent Consumption of Sports and Energy Drinks: Linkages to Higher Physical Activity, Unhealthy Beverage Patterns, Cigarette Smoking, and Screen Media Use. J Nutr Educ Behav. 2014;46(3):181-187. doi:10.1016/j.jneb.2014.02.008
- 35. Park S, Onufrak S, Blanck HM, Sherry B. Characteristics Associated with Consumption of Sports and Energy Drinks among US Adults: National Health Interview Survey, 2010. J Acad Nutr Diet. 2013;113(1):112-119. doi:10.1016/j.jand.2012.09.019
- 36. Tzormpatzakis N, Sleap M. Participation in physical activity and exercise in Greece: a systematic literature review. Int J Public Health. 2007;52(6):360-371. doi:10.1007/s00038-007-6118-6
- Economou C, Kaitelidou D, Karanikolos M, Maresso A. Greece: Health system review. Health Syst Transit. 2017;19(5):1-192. Accessed February 25, 2022. https://www.euro.who.int/____ data/assets/pdf_file/0006/373695/hit-greece-eng.pdf
- Dickman SL, Himmelstein DU, Woolhandler S. Inequality and the health-care system in the USA. Lancet. 2017;389(10077):1431-1441. doi:10.1016/S0140-6736(17)30398-7